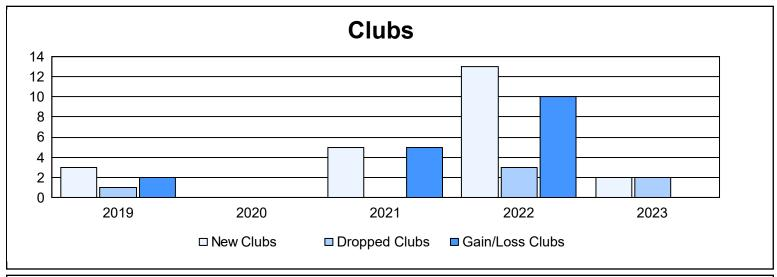
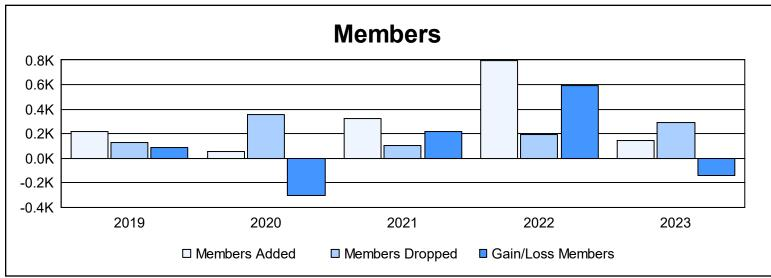
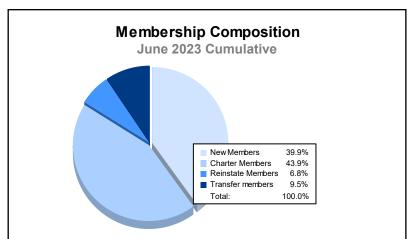
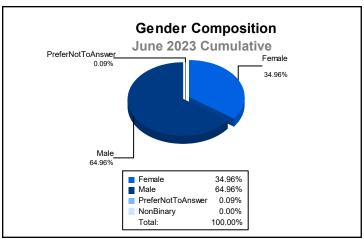
District 324 L As of June 2023 Cumulative

Year	New Clubs	Dropped Clubs	Gain/ Loss Clubs	New Members	Charter Members	Reinstate Members	Transfer Members	Total Member Added	Total Members Dropped	Gain/ Loss Members
2018-2019	3	1	2	129	76	5	9	219	129	90
2019-2020	0	0	0	27	16	8	1	52	358	-306
2020-2021	5	0	5	148	135	10	32	325	106	219
2021-2022	13	3	10	235	509	12	37	793	197	596
2022-2023	2	2	0	59	65	10	14	148	290	-142
Average	5	1	3	120	160	9	19	307	216	91









MBR0065 Page 2 of 2 9/8/2023 4:13:39PM